
Los Angeles County Citizens Redistricting Commission (CRC)

CRC Commissioner Selection Overview


December 21, 2020 - Second Meeting



NOTICE

THIS MEETING IS BEING RECORDED AND WILL BE POSTED AT THE LOS ANGELES COUNTY COMMISSION PUBLICATION SITE: https://lacounty.gov/compub/

THIS MEETING IS ALSO STREAMING LIVE AT: https://www.youtube.com/user/GaylaKH



During the CRC meeting, if you need technical assistance, use the Q&A button at the bottom of your Zoom Webinar screen.

Other Public Comment Submissions CommServ@bos.lacounty.gov



Thai V. Le – KH Co-Host and Technical Expert

Ph.D. candidate in Public Policy & Management, USC's Sol Price School of Public Policy

- Skills
 - Graduate certificate at USC in Geographic Information Science and Technology (GIST) (e.g., ArcMap and ArcGIS Pro)
 - Computational and multivariate statistics
 - Data collection strategies
- Dissertation topic:
 - Investigating disparities and inequitable barriers to citizenship and integration that immigrants face (e.g., race/ethnicity, class, gender, and immigration status)
- Experience in preparing collaborative reports and policy recommendations on economic recovery, housing, and broadband access with research groups:
 - Equity Research Institute
 - Connected Communities
 - Inclusive Growth team



Call to Order I. CONSENT CALENDAR Agenda Item 1

Review and take appropriate action on the **December 14, 2020 Draft CRC Minutes.**

CRC Commissioners

- 1. Commissioner Jean A. Franklin
- 2. Commissioner David A. Holtzman
- 3. Commissioner Daniel M. Mayeda
- 4. Commissioner Nelson Obregon
- 5. Commissioner Priscilla Orpinela-Segura
- 6. Commissioner Hailes H. Soto
- 7. Commissioner Brian Stecher, Ph.D.
- 8. Commissioner John Vento

II. ADMINISTRATIVE MATTERS Agenda Item 2

Commissioners' Evaluation of CRC Applicants

Reminder: CRC Current Status



Not Officially Constituted

- The Citizens Redistricting Commission (CRC) is in the process of being formed.
 - December CRC meetings: Focus on the selection of the remaining 6 Commissioners, who will join the 8 randomly selected Commissioners.
- By December 31, 2020: The CRC
 Commissioner membership will be finalized.

CRC Formalization

By December 31, 2020

The 14 Commissioners will have the necessary:

- Quorum of 9 members
- 9 members to vote on any official actions

During January 2021

- Commissioners Oath of Office
- Commissioners' orientation regarding:
 - Brown Act
 - Election Codes
 - CRC Bylaws
 - Selection of Chair and Vice Chair
 - Other important matters as part of their onboarding

CRC Commitment



Transparency



Integrity



Objective



Public Engagement

Agenda 2. Topics to be Covered



Purpose **Commissioners' Evaluation of Applicants Los Angeles County Demographics Identification of Top CRC Candidates CRC Next Steps CRC Schedule**

CRC Purpose

- In 2016, the California Legislature passed Senate Bill 958 requiring Los Angeles County to assemble the CRC following the Federal census.
- Every 10 years, Los Angeles County's Supervisorial District boundaries adjusted
 - Each district is reasonably equal in population
 - Geographically contiguous
 - Boundaries take into account topography, geography, cohesiveness, contiguity, integrity, compactness of territory, and community of interest of the Supervisorial Districts

Purpose

- Ensure Board of Supervisors is representative of the County's population District lines
- Shape a community's ability to elect the representative of their choice

December CRC Meetings – Aggressive Timeline

Selection of remaining 6 Commissions to be selected by the 8 randomly selected Commissioners by December 31, 2020







1st Meeting: Overview (this meeting)

- Overview of CRC applications
- Agreement on evaluation approach
- Homework: Review applications before the next CRC meeting

2nd Meeting: Discussions and Evaluation of 52 Applicants

- Hear public comments
- Discuss CRC analysis
- Discuss best candidates
- Select final 6 CRC Commissioners or decide a 3rd meeting is needed

Today's Meeting

3rd Meeting: Final List of CRC Commissioners (pending)

- Hear public comments
- Discuss best candidates
- Select final 6 CRC Commissioners

TO BE DETERMINED

CRC Applicant Evaluation

Application Review

California Elections Code Section 21550(c)

Consideration of Alternates

- Possibly 2-3 Alternates, available to serve in the event that one or more of the 14
 Commissioners are unable to fulfill the duties
- Options
 - 1. Active participation with no voting rights
 - 2. Available only if vacancy occurs

Criteria for Selecting CRC Commissioners

- Meet the minimum qualifications confirmed by the Registrar- Recorder
- Reflect the County's diversity, including racial, ethnic, geographic, and gender diversity
- Demonstrated they possess the following experience:
 - Analytical skills relevant to the redistricting process and voting rights
 - An ability to comprehend and apply the applicable State and Federal legal requirements
 - 3. Ability to be impartial
 - An appreciation for the diverse demographics and geography of Los Angeles County

- Therefore, remaining 52 applicants are qualified to serve on the CRC.
- Have met requirement of 1 Commissioner per Supervisorial District
- Your role is to ensure the 6 Commissioners to beaded complement the 8 randomly selected Commissioners in terms of:
 - Experiences
 - Diversity demographics that reflect Los Angeles County
 - Political Party Preference
- REMINDER to the 8 CRC Commissioners:
 Cannot apply formulas or specific ratios

Applications available by candidates' first names at: https://lavote.Net/2020-citizens-redistrictingcommission

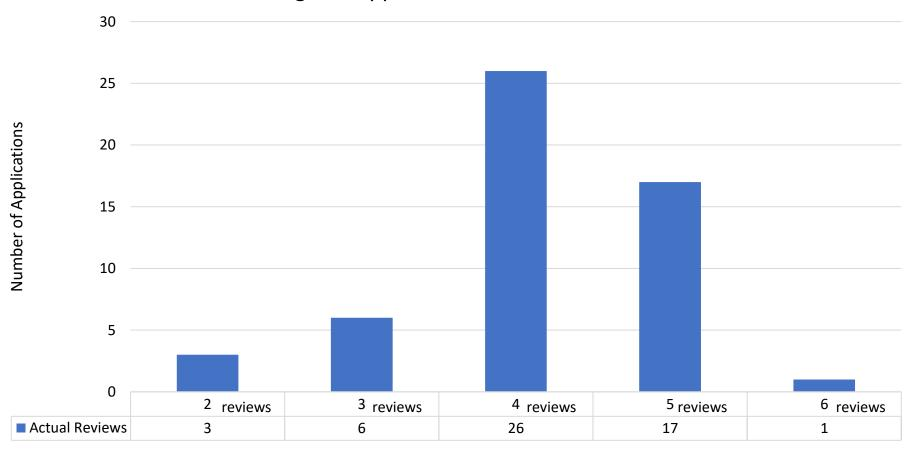


Initial Commissioners' Screening Process

- Commissioners reviewed at CRC applicants by Saturday, December 19, 2020, by 5:00 pm
 - Agreed to review a random provided list of 12-13 applications
 - Had the latitude to evaluate more if they wanted to
- Used a holistic approach:
 - Candidates' overall analytical skills relevant to redistricting/voting rights, State and Federal legal requirements, impartiality, and appreciation of LA County's diverse demographics and geography

Many thanks to the Commissioners

All 8 Commissioners Reviewed Applications:
Applications had an average of 4 Commissioner reviews.
Total of 215 Application Reviews;
Average 27 Applications Per Commissioner



Commissioners' Applicant Evaluations

Note: Spreadsheets provide Commissioners' ratings of all 52 applicants, including High-to-Low and other sorts.

10-Point Scale

Scale	Groupings							
10	Exceptional candidate, stands out from all of the rest							
9								
8	Top 30% of the candidate applications reviewed							
7								
6								
5	Middle 30% of the candidate applications reviewed							
4								
3								
2	Bottom 30% of the candidate applications reviewed							
1	-							

	Applicants					
Ratings	Number	Percent				
80 or above	12	23%				
70-79	11	21%				
60-69	15	29%				
50-59	5	10%				
40 or below	9	17%				
Total	52	100%				

Commissioners Randomly Selected by Auditor-Controller

The CRC application that each applicant submitted has a privacy waiver that allows the County to disclose the applicant's city and supervisorial district but will not release physical or mailing addresses.

Commissioner	Gender	Age	SD#	City or Unincorporated Area	Zip Code	Political Party Affiliation	Race / Ethnicity
Nelson Obregon	M	59	1	Los Angeles	90065	R	Cuban
Priscilla Segura	F	31	1	Los Angeles	90032	D	Mexican/Mexican American
Daniel Mayeda	M	62	2	Culver City	90230	D	Japanese
Jean Franklin	F	72	2	Long Beach	90805	D	Black
Brian Stecher	M	73	3	Santa Monica	90403	D	White
Hailes Soto	M	39	4	Downey	90241	NPP	Mexican/Mexican American
David Holtzman	M	60	5	Burbank	91504	NPP	White
John Vento	М	51	5	Palmdale	93551	NPP	White

Notes:

- Political Party Affiliation verified by the Registrar-Recorder, based on actual voter registration and not necessarily the party entered on the application.
- Commissioners may want to consider applicants' cities or unincorporated areas to ensure geographic diversity beyond SD#.

Reference Materials in Appendix:

Demographic Metrics, Reflecting Los Angeles County Diversity

To Reflect Los Angeles County

	-00	CRC Commissioners LA Po						
		CRC Commissioners						
Criteria	8 Random	6 Potential	If Reflecting					
	CRC	CRC	LA County					
Supervisorial District Criterion Met	8	6	14					
Party Affiliation	8	6	14					
Democratic	4	3.8	7.8	56%				
No Party Preference	3	0.6	3.6	26%				
Republican	1	1.5	2.5	18%				
Green	0	0.2	0.2					
Gender	8	6	14					
Female	2	5.0	7	51%				
Male	6	1.0	7	49%				
Nonbinary	-		-					
Age	8	6	14					
Under 18				27%				
Under 30	0	0.5	0.5					
30 - 39	2	(0.8)	1.2	500/				
40 - 49	0	2.3	2.3	59%				
50 - 59	2	2.4	4.4	(age 18-64)				
60 - 69	2	1.7	3.7					
70 - and Over	2	(0.1)	1.9	14 % (age 65				
			***************************************	or older)				
Ethnicity/Race	8	6	14					
Latinx	3	3.4	6.4	46%				
White (incl. European decent)	3	0.5	3.5	25%				
Asian (incl. Pacific Islander)	1	1.2	2.2	15%				
Black/African American	1	0.3	1.3	9%				
Other	-	0.7	0.7	5%				

Los Angeles County Citizen Redistricting Committee (CRC) Commissioner Evaluation: Top 12 Qualified Candidates, Sorted by Party by Gender by Race **Geographic Distribution Evaluation Party** Gender, Age, Race/Ethnicity Demographics Age (yrs) Selected City or Gender Unincorporated Race / Ethnicity SD# **Zip Code Area** 9.2 68 Asian 90068 Doreena Wong 5lD Chinese 3 Los Angeles 4D 45 Asian Priya Sridharan 91030 8.5 Asian Indian 5|South Pasadena 5D 67 Black Carolyn Williams 8.8 Black/African American 2 Hawthorne 90250 Molly Greene 8.8 4D 35 White White 1 Los Angeles 90026 5 D Mona Field 67 White 1 Los Angeles 90041 8.6 White 5 D Margaret Milligan 8.6 65 White 3 Pacific Palisades 90272 White 8.8 4D 51 Latin Mexican/Mexican American 5 Altadena 91001 Theresa Fuentes 4 NPP 52 Black Maria Williams-Slaughter 8.0 **Black** 4 Lakewood 90712 8.7 3 NPP 40 Latin Mexican/Mexican American 1 Los Angeles 90022 Saira Soto 5 NPP Christopher Castaneda 8.6 Μ 46 Latin Mexican/Mexican American 1 Los Angeles 90032 8.3 4 NPP 64 White 2 Los Angeles Μ 90048 Lawrence Harris White 4 R 3 Los Angeles 8.3 67 White Dan Woods M White 90402 Same zip code as Commissioners Nearby zip code to Commissioners **CRC Members Randomly Selected by Auditor-Controller** 72 Black NA D 2 Long Beach Χ Jean Franklin Black NA 90805 Χ NA NA D Mexican/Mexican American 1 Los Angeles Priscilla Segura 31 Latin 90032 Daniel Mayeda NA D 62 Asian 2 Culver City 90230 Χ NA Μ Japanese 73 White Χ Brian Stecher NA NA D Μ White 3 Santa Monica 90403 NPP 39 Latin 4 Downey Hailes Soto NA M Mexican/Mexican American 90241 Χ NA NΑ NPP 60 White Χ М White 5 Burbank 91504 David Holtzman NA NΑ NPP М 5 Palmdale 93551 Χ John Vento NA 51 White White

Nelson Obregon

NΑ

NA

R

М

59 Latin

Cuban

Χ

90065

1 Los Angeles

To Reflect Los Angeles County Diversity						
	CF	RC Commissio	ners	LA Pop	6 Candid	dates Combinations
				2277 ОР		
	8 Random	6 Potential	If Reflecting			
Criteria	CRC	CRC	LA County		Top 12	
Supervisorial District Criterion Met	8	6	14		. op 22	
•						
Party Affiliation	8	6	14			
Democratic Democratic	4	3.8	7.8	56%	7	
No Party Preference	3	0.6	3.6	26%	4	***************************************
Republican	1	1.5	2.5	18%	1	
Green	_	-	-			
Gender	8	6	14			
Female	2	5.1	7	51%	9	
Male	6	0.9	7	49%	3	
Nonbinary	-		-			
Age	8	6	14			
Under 30	-	8.3			0	
30 - 39	2	(2.0)			1	
40 - 49	-	-	8.3	59%	3	
50 - 59	2	(2.0)			2	
60 - 69	2	(2.0)			6	
70 - and Over	2	(0.0)	2.0	14%		
				1470		
Ethnicity/Race	8	6	14			
Latin	3	3.4	6.4	46%	3	
White (incl. European decent)	3	0.5	3.5	25%	5	
Asian (incl. Pacific Islander)	1	1.2	2.2	15%	2	
Black/African American	1	0.3	1.3	9%	2	
Other	_	0.7	0.7	5%		

Los Angeles County Citizen Redistricting Committee (CRC)

Commissioner Evaluated Candidates: Scores 70 and Above, Sorted by Party by Gender by Race

	Evaluation Party Gender,			, Age, Race/Ethnicity Demographics	Geographic Distribu	tion				
Name	Evaluation	# Evaluators	Party	Gender	Age (yrs)		Race / Ethnicity	SD#	City or Unincorporated Area	Zip Code
Doreena Wong	9.2	5	D	F	68	Asian	Chinese	3	Los Angeles	90068
Priya Sridharan	8.5	4	D	F	45	Asian	Asian Indian	5	South Pasadena	91030
Nyanza Shaw	7.0	4	D	F	50	Black	Black/African American	2	Los Angeles	90016
Elizabeth Johnson	7.0	3	D	F	77	Black	Black/African American	2	Los Angeles	90047
Carolyn Williams	8.8	5	D	F	67	Black	Black/African American	2	Hawthorne	90250
Rosalinda Lugo	7.8	5	D	F	60	Latin	Mexican/Mexican American	1	La Puente	91746
Molly Greene	8.8	4	D	F	35	White	White	1	Los Angeles	90026
Mona Field	8.6	5	D	F	67	White	White	1	Los Angeles	90041
Margaret Milligan	8.6	5	D	F	65	White	White	3	Pacific Palisades	90272
Theresa Fuentes	8.8	4	D	F	51	Latin	Mexican/Mexican American	5	Altadena	91001
James Toma	7.0	2	D	М	49	Asian	Japanese	1	West Covina	91791
Ricardo Mireles	7.3	3	D	М	55	Latin	Mexican/Mexican American	1	Los Angeles	90042
Apolonio Morales	7.4	5	D	М	42	Latin	Mexican/Mexican American	4	Whittier	90602
Charles Lindenblatt	7.3	4	D	М	53	White	White	3	Los Angeles	90048
Joseph Roth	7.0	4	D	М	53	White	White	3	Los Angeles	90064
Maria Williams-Slaughter	8.0	4	NPP	F	52	Black	Black	4	Lakewood	90712
Saira Soto	8.7	3	NPP	F	40	Latin	Mexican/Mexican American	1	Los Angeles	90022
Christopher Castaneda	8.6	5	NPP	М	46	Latin	Mexican/Mexican American	1	Los Angeles	90032
Lawrence Harris	8.3	4	NPP	М	64	White	White	2	Los Angeles	90048
Mary Kenney	7.2	5	R	F	70	White	White/Lithuanian American	4	Palos Verdes Estates	90274
Mark Mendoza	7.0	4	R	М	68	Latin	Mexican/Mexican American	5	La Verne	91750
Dan Woods	8.3	4	R	М	67	White	White	3	Los Angeles	90402
Tim Forest	7.3	4	R	М	60	White	White	3	Woodland Hills	91367
									Same zip code as Comr	missioners
									Nearby zip code to Cor	nmissioners
CRC Members Randomly Se	lected	by A	udito	r-Cor	ntrol	ler				
Priscilla Segura	NA	NA	D	F	31	Latin	Mexican/Mexican American	1	Los Angeles	90032
Daniel Mayeda	NA	NA	D	М	62	Asian	Japanese	2	Culver City	90230
Jean Franklin	NA	NA	D	F	72	Black	Black	2	Long Beach	90805
Brian Stecher	NA	NA	D	М	73	White	White	3	Santa Monica	90403
Hailes Soto	NA	NA	NPP	М	39	Latin	Mexican/Mexican American	4	Downey	90241
John Vento	NA	NA	NPP	М	51	White	White	5	Palmdale	93551
David Holtzman	NA	NA	NPP	М	60	White	White	5	Burbank	91504 2
Nelson Obregon	NA	NA	R	М	59	Latin	Cuban	1	Los Angeles	90065

To Reflect Los Angeles County Diversity							
	CF	RC Commission	ners	LA Pop	6 Candi	dates Comb	inations
	8 Random	6 Potential	If Reflecting				
Criteria	CRC	CRC	LA County		Top 12	Top 23	Consider
Supervisorial District Criterion Met	8	6	14				
Party Affiliation	8	6	14				
Democratic	4	3.8	7.8	56%	7	15	
No Party Preference	3	0.6	3.6	26%	4	4	***************************************
Republican	1	1.5	2.5	18%	1		Broader pool
Green	_	-	-				
Gender	8	6	14				
Female	2	5.1	7	51%	9	13	
Male	6	0.9	7	49%	3	10	
Nonbinary	-		-				
Age	8	6	14				
Under 30	-	8.3			0	0	
30 - 39	2	(2.0)			1	1	,
40 - 49	_	_	8.3	59%	3	5	***************************************
50 - 59	2	(2.0)			2	6	
60 - 69	2	(2.0)		***************************************	6	9	***************************************
70 - and Over	2	(0.0)	2.0	14%	0	2	***************************************
				1470			
Ethnicity/Race	8	6	14				
Latin	3	3.4	6.4	46%	3		Broader pool
White (incl. European decent)	3	0.5	3.5	25%	5	9	•
Asian (incl. Pacific Islander)	1	1.2	2.2	15%	2	***************************************	Broader pool
Black/African American	1	0.3	1.3	9%	2		Broader pool
Other	-	0.7	0.7	5%	0	0	

Commissioners' Applicant Evaluations

Note: Spreadsheets provide these tables, just discussed, and Commissioner comments

Candidate Interview Options

- Needed?
- Possible guidelines:
 - Recommend that they be public
 - Standard 3-5 questions provided beforehand for each candidate; for example:
 - Why are you interested in serving on the CRC?
 - What experiences do you bring to the CRC?
 - The Commission is a major time investment. Are you willing to invest the time?
 - Set time limitation: 10-15 minutes maximum
 - Other suggestions

Public Comment on Agenda Item 2

Public Comment: Opportunity for members of the public to address the CRC

Each Person Gets 1 Minute

When you speak, share your name and affiliation at the beginning. If you feel comfortable, please turn on your video while speaking.

If on Zoom Webinar, raise you hand for the host to call on members of the public.

If on a phone line, press *9 to raise your hand. Once called upon, press *6 to unmute and speak.

You can also enter public comment through the Q&A button at the bottom of your Zoom Webinar screen.

Public Comment on Agenda Item 2 (cont'd.)

4 Public Correspondence Received:

Supporting For Apolonio Morales To Redistricting Commission

- 1. Angie Medina, President Whittier Latino Coalition Supporting
- 2. Jaime López, S. Whittier (Unincorporated) Resident, SEIU 721 Member
- 3. Sean Tan, CHIRLA Member, LA County Resident (90066)
- 4. Martha M. Escutia, Retired State Senator, Senate District 30

Next Steps: CRC Consensus



Alternates



Shortened candidate list



Usefulness of interviews



Final selection target

Roll Call on Any Motions



CRC Meeting Options

Option 1 – Interviews

- Sat., Dec 26, 10am: Candidate Interviews
- Mon., Dec. 28, 10am: Final decisions on 6 Commissioners

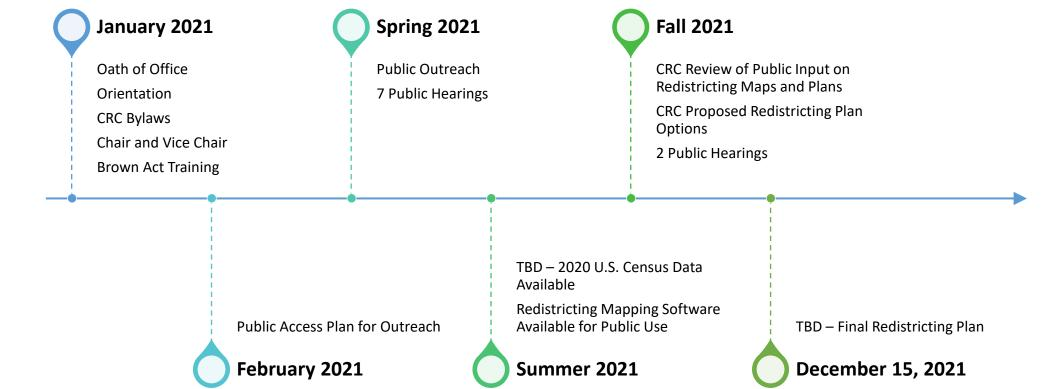
Option 2 - No Interviews. Meet either:

- Sat., Dec 26, 10am
 or
- Mon., Dec. 28, 10am

If necessary, fall back option – In case, the Commissioners do not reach agreement, schedule a CRC meeting on:

- Tues., Dec. 29, 2pm
- Tues., Dec. 29, 7pm

CRC 2021 Milestones



Target Scheduled Activities for January

Commission Activities

- Oath of Office
- Orientation
- Bylaws review and adoption
- Chair and Vice Chair selection
- Brown Act Training
- Conflict of Interest Training
- Public Records Act Training
- Media training
- Establish calendar for the year, including public hearings and routine CRC meetings
- Public Access Plan

Commission Support

- CRC website
- YOUTUBE live capabilities for meetings
- Assigned Gmail for Commissioners and staff
- Subject Matter Experts

III. MISCELLANEOUS Agenda Item 3

Public Comment: Opportunity for members of the public to address the CRC

Each Person Gets 1 Minute

When you speak, share your name and affiliation at the beginning. If you feel comfortable, please turn on your video while speaking.

If on Zoom Webinar, raise you hand for the host to call on members of the public.

If on a phone line, press *9 to raise your hand. Once called upon, press *6 to unmute and speak.

You can also enter public comment through the Q&A button at the bottom of your Zoom Webinar screen.

III. MISCELLANEOUS Agenda Item 4

Matters Not Post:

Commissioners, do we have any "Matters Not Posted" to be placed on a future agenda?



Citizens Redistricting Commission Staff

Executive Director

Gayla Kraetsch Hartsough, Ph.D., President

KH Consulting Group

1901 Avenue of the Stars, Suite 200 Los Angeles, CA 90067 (310) 203-5417 tel (310) 203-5419 fax gayla@khcg.com Independent Legal Counsel

Holly O. Whatley, Esq., Shareholder Pamela Graham, Esq., Senior Counsel

Colantuono, Highsmith & Whatley, PC 790 E. Colorado Blvd., Suite 850 Pasadena, CA 91101-2109 (213) 542-5700 tel (213) 542-5710 fax hwhatley@chwlaw.us



DEMOGRAPHIC PROFILE

CRC Applicant Information Publicly Available

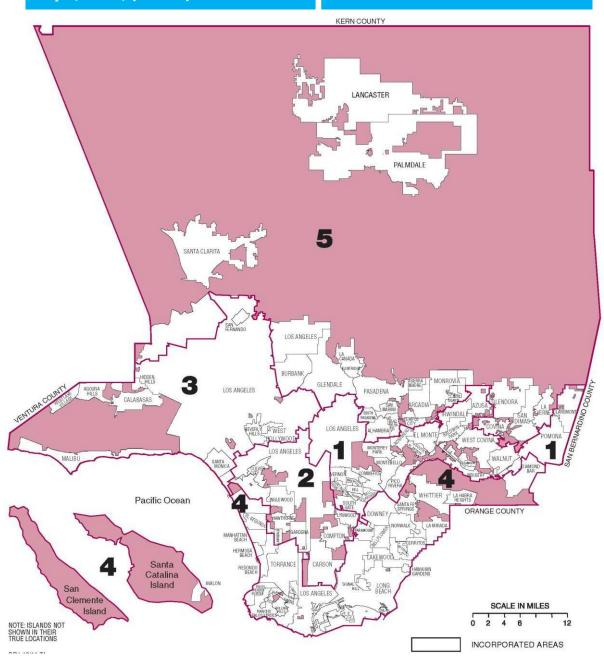
All spreadsheets based on information available at:

https://lavote.net/2020-citizens-redistricting-commission



U.S. Census Population estimates, July 1, 2019, (V2019)

10,039,107



LOS ANGELES COUNTY

Current Supervisorial Districts

Note: Cannot apply formulas or specific ratios

Supervisorial Districts	Applicant Numbers	and the second s	U.S. Census % (Not Available)	If Reflecting LA County	Randomly Selected CRC	Possible CRC Mix
SD 1	13	21.7%		If equally divided:	2	
SD 2	11	18.3%		4 SDs will have 3 CRC	2	
SD 3	11	18.3%	residents each	Commissioners 1 SD will have 2	1	
SD 4	12	20.0%	(20% of population each)	CRC	1	
SD 5	13	21.7%		Commissioners	2	
Totals	60	100%		14	8	6

Note: The requirement of 1 Commissioner per existing SD is currently met with the 8 Commissioners.

Political Party Preference

- Shall be as proportionate as possible
 - Note: The political party preferences of the CRC Commissioners are not required to be exactly the same as the proportion of political party preferences among the registered voters of Los Angeles County.

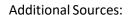
Note: Cannot apply formulas or specific ratios

Voter Registration	Applicant Numbers	% of LA County Registrar- Applicants Recorder %	If Reflecting LA County	Randomly Selected CRC	Possible CRC Mix
Democratic	34	56.7% <mark>56%</mark>	7-8 (7.8)	4	3-4
No Party Preference (NPP)	15	25.0% 26%	3-4 (3.6)	3	0-1
Republican	10	16.7% <mark>18%</mark>	2-3 (2.5)	1	1-2
Green	1	1.7%			
Totals	60	100% 100%	14	8	6

Note: There were no applicants from the American Independent, Libertarian, or Peace & Freedom Parties.

- 73% of LA County over age 18 = 7,328,548
- 79% of eligible population are registered voters

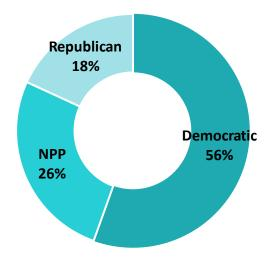
Los Angeles County Population Based on Voter Registration Total = 5.813.167



Registrar-Recorder Voter Registration Information: https://lavote.net/home/voting-elections/voter-registration/statement-of-registration

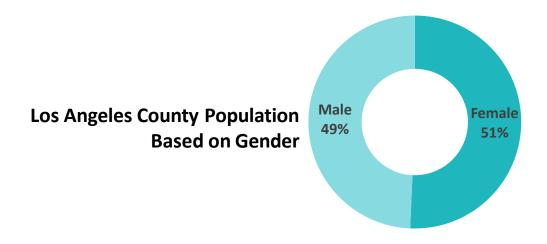
 $Registrar\hbox{-}Recorder\ Voter\ Registration\ specific\ report,\ October\ 19,\ 2020:$

https://lavote.net/docs/rrcc/election-info/LA_ROR_County_Summary_10192020.pdf



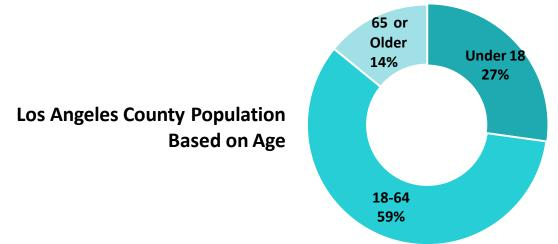
Note: Cannot apply formulas or specific ratios

Gender	Applicant Numbers	% of Applicants	U.S. Census %	If Reflecting LA County	Randomly Selected CRC	Possible CRC Mix
Female	30	50%	51%	7	2	5
Male	30	50%	49%	7	6	1
Nonbinary	C	0%		-	-	-
Totals	60	100%	100%	14	8	6



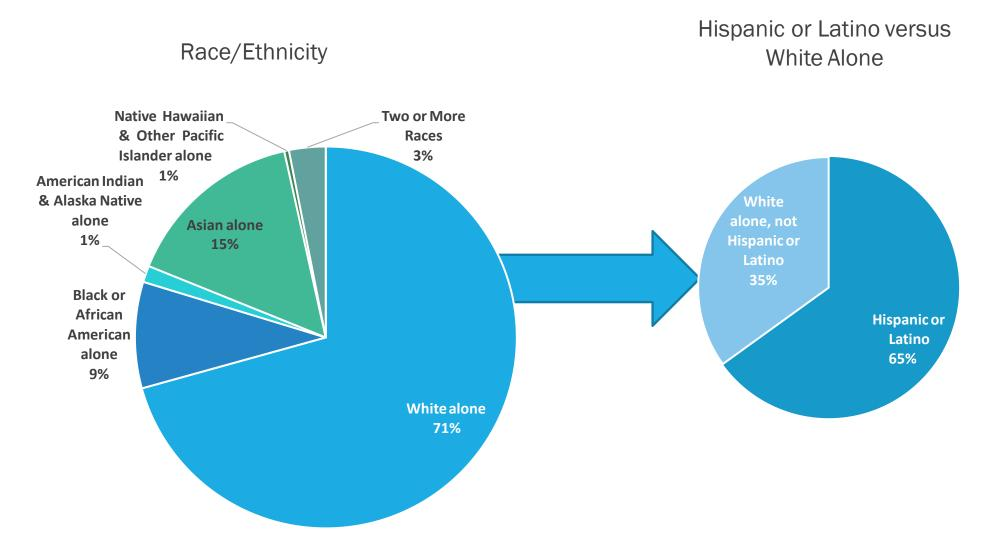
Note: Cannot apply formulas or specific ratios

Age	Applicant	% of		If Reflecting	Randomly	Possible
Age	Numbers	Applicants	U.S. Census %	LA County	Selected CRC	CRC Mix
Under 30	2	3.3%	0		0	
30 - 39	5	8.3%		12 0 (age 18-64) 2	2	6
40 - 49	10	16.7%	6 59% (age 18-64)		0	
50 - 59	19	31.79	(age 18-04)		2	
60 - 69	16	26.7%	•		2	
70 - 79	8	13.3%	6 14%	2	2	0
80 and Over	0	0.0%	(age 65 or older)	(age 65 or older)		
Totals	60	100%	6 100%	14	8	6



Estimated based on U.S. Census https://www.census.gov/quickfacts/fact/table/losangelescountycalifornia#

Los Angeles County Demographics: Race/Ethnicity



U.S. Census https://www.census.gov/quickfacts/fact/table/losangelescountycalifornia#

Note: Cannot apply formulas or specific ratios

Race	% of LA County*	If Reflecting LA County	Randomly Selected CRC	Possible CRC Mix
Latino	70.70/	40	3	4
White	70.7%	10	3	- 4
Asian	15.4%	2	1	1
Black	9.0%	1	1	1
Other**	4.9%	1	0	1
Totals	100.0%	14	8	6

	Race	% of LA County*	If Reflecting LA County	8 CRC	6 CRC
	Hispanic or Latino	65.1%	6-7	3	3-4
	White Alone	34.9%	3-4	3	0-1
	Totals	100.0%	10	6	4

^{*} According to the U.S. Census, 70.7% of Los Angeles County population is White. Of this 70.7%, 65.1% are Hispanic or Latino and 34.9% are White alone, not Hispanic or Latino.

^{** =} Two more races, American Indian & Alaska Native, and Native Hawaiian & Other Pacific Islander