
Los Angeles County Citizens Redistricting Commission (CRC)

CRC Commissioner Selection Overview

December 14, 2020 - First Meeting




Agenda Item 1

Call to Order

NOTICE

THIS MEETING IS BEING RECORDED AND WILL BE POSTED AT THE LOS ANGELES COUNTY COMMISSION PUBLICATION SITE: <u>https://lacounty.gov/compub/</u>



Public Comment Submissions

CommServ@bos.lacounty.gov

Citizens Redistricting Commission

Executive Director

Gayla Kraetsch Hartsough, Ph.D., President

KH Consulting Group

1901 Avenue of the Stars, Suite 200 Los Angeles, CA 90067 (310) 203-5417 tel (310) 203-5419 fax gayla@khcg.com Independent Legal Counsel

Holly O. Whatley, Esq., Shareholder Pamela Graham, Esq., Senior Counsel

Colantuono, Highsmith & Whatley, PC 790 E. Colorado Blvd., Suite 850 Pasadena, CA 91101-2109 (213) 542-5700 tel (213) 542-5710 fax hwhatley@chwlaw.us

CRC Current Status

Not Officially Constituted

- The Citizens Redistricting Commission (CRC) is in the process of being formed.
 - December CRC meetings: Focus on the selection of the remaining 6 Commissioners, who will join the 8 randomly selected Commissioners.
- By December 31, 2020: The CRC Commissioner membership will be finalized.



CRC Formalization


By December 31, 2020

The 14 Commissioners will have the necessary:

- Quorum of 9 members
- 9 members to vote on any official actions

During January 2021

- Commissioners Oath of Office
- Commissioners' orientation regarding:
 - Brown Act
 - Election Codes
 - CRC Bylaws
 - Other important matters as part of their onboarding



Transparency Integrity Objective

CRC Commitment

INCOMPLETE WITHOUT THE ACCOMPANYING ORAL DISCUSSION

Zoom Etiquette

Please mute and unmute yourself when you ask a question

Quick tip: Space bar

- Sign up
 - Enter into CHAT your name, affiliation, and email if you would like to receive future updates regarding the CRC
 - Do not use CHAT for side conversations or raising questions for the Commissioners you will have time to speak during the Public Comment portions
- During the formal part of the meeting, we request the public turns off their video so we can focus on the Commissioners and presenters
- When it is time to make Public Comment, please turn your video on

Commissioner Introductions

Actions needed to take in December to select remaining 6 CRC Commissioners

CRC Applicants Overview

Los Angeles County Demographics Overview

CRC Application Review Options

CRC Schedule

Agenda



Commissioner Introductions







Getting to know you – what you bring to the CRC efforts Brief (1 minute)

More detailed introductions once all 14 CRC Commissioners on board

Agenda Item 2: Welcome! CRC Commissioners Randomly Selected

- 1. Commissioner Jean A. Franklin
- 2. Commissioner David A. Holtzman
- 3. Commissioner Daniel M. Mayeda
- 4. Commissioner Nelson Obregon
- 5. Commissioner Priscilla Orpinela-Segura
- 6. Commissioner Hailes H. Soto
- 7. Commissioner Brian Stecher, Ph.D.
- 8. Commissioner John Vento

Agenda Item 2

Public Comment

Each Person Gets 1 Minute

Agenda Item 3.

Overview and Discussion of Citizens Redistricting Commission

- In 2016, the California Legislature passed Senate Bill 958 requiring Los Angeles County to assemble the CRC following the Federal census.
- Every 10 years, Los Angeles County's Supervisorial District boundaries adjusted
 - Each district is reasonably equal in population
 - Geographically contiguous
 - Boundaries take into account topography, geography, cohesiveness, contiguity, integrity, compactness of territory, and community of interest of the Supervisorial Districts

Purpose

- Ensure Board of Supervisors is representative of the County's population District lines
- Shape a community's ability to elect the representative of their choice

CRC December Goal

Establish a 14member CRC by <u>December 31, 2020</u>

Steps to Date

- 741 applicants in the initial pool submitted to the Los
 Angeles County Registrar-Recorder
- 533 qualified based on Senate Bill 958
- 60 most qualified names made public for at least 30 days
- Submitted to the Auditor-Controller after 30-day period
- Auditor-Controller conducted random drawing at the Board of Supervisors' meeting on November 24, 2020
 - 1 from each of the 5 existing supervisorial districts
 - 3 randomly drawn from the remaining 55 applicants

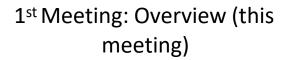
Next Steps

 Selection of remaining 6 Commissions to be selected by the 8 randomly selected Commissioners

December CRC Meetings – Aggressive Timeline







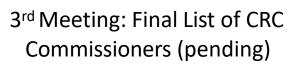
- Overview of CRC applications
- Agreement on evaluation approach
- Homework: Review applications before the next CRC meeting

2nd Meeting: Discussions and Evaluation of 52 Applicants

- Hear public comments
- Discuss CRC analysis
- Discuss best candidates
- Select final 6 CRC Commissioners or decide a 3rd meeting is needed

Best Date:

December 21, 10:00 am



- Hear public comments
- Discuss best candidates
- Select final 6 CRC Commissioners

To be discussed at end of today's CRC meeting

CRC Applicant Overview

Application Review

California Elections Code Section 21550(c)

CRC Applicant Information Publicly Available

All spreadsheets based on information available at:

https://lavote.net/2020-citizensredistricting-commission



Criteria for Selecting CRC Commissioners

- Meet the minimum qualifications (residency, registered voter, etc.) confirmed already by the Registrar- Recorder
- Reflect the County's diversity, including racial, ethnic, geographic, and gender diversity
- Demonstrated they possess the following experience:
 - 1. Analytical skills relevant to the redistricting process and voting rights
 - 2. An ability to comprehend and apply the applicable State and Federal legal requirements
 - 3. Ability to be impartial
 - 4. An appreciation for the diverse demographics and geography of Los Angeles County

CRC Applicants

Applications sorted by candidates' first names at: <u>https://lavote.Net/2020-citizens-redistricting-commission</u>



REMINDER to the 8 CRC Commissioners: Cannot apply formulas or specific ratios

The current 8 CRC Commissioners satisfy this criterion: At least one CRC Commissioner shall reside in each of the five existing supervisorial districts of the board.

Applicant Information in Appendices

- Appendix A lists all applicants
- Appendix B contains sorts, based on demographic information by Supervisorial District
 - By Political Party Affiliation
 - By Race/Ethnicity
 - By Gender
 - By Age

• To help CRC Commissioners in their analysis

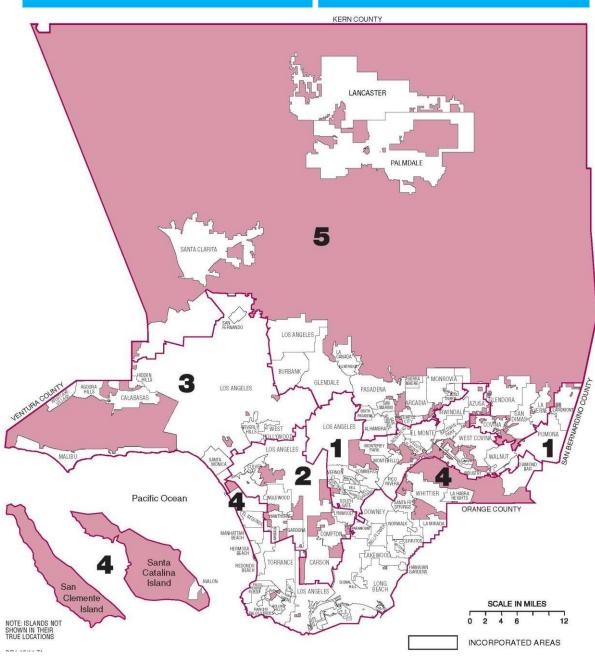
Actual CRC applications available at: <u>https://lavote.net/2020-citizens-redistricting-commission</u>

Los Angeles County Demographics Overview

The CRC should reflect the County's diversity, including racial, ethnic, geographic, and gender diversity.

U.S. Census Population estimates, July 1, 2019, (V2019)

10,039,107



LOS ANGELES COUNTY

Current Supervisorial Districts

Note: Cannot apply formulas or specific ratios

Supervisorial Districts	Applicant Numbers		.S. Census % lot Available)	If Reflecting LA County	
SD 1	13	21.7%	Approximately	If equally divided:	
SD 2	11	18.3%	2 million	 4 SDs will have 3 CRC 	
SD 3	11	18.3%	residents each	Commissioners	
SD 4	12	20.0%	(20% of	1 SD will have 2 CRC	
SD 5	13	21.7%	population each)	Commissioners	
Totals	60	100%		14	

Estimated based on U.S. Census https://www.census.gov/quickfacts/fact/table/losangelescountycalifornia#

Note: Cannot apply formulas or specific ratios

Supervisorial Districts	Applicant Numbers	% of Applicants	U.S. Census % (Not Available)	If Reflecting LA County	Randomly Selected CRC	Possible CRC Mix
SD 1	13	21.7%		If equally divided:	1	
SD 2	11	18.3%		4 SDs will have 3 CRC	2	
SD 3	11	18.3%	residents each	Commissioners 1 SD will have 2	1	
SD 4	12	20.0%	(20% of population each)	CRC	2	
SD 5	13	21.7%		Commissioners	2	
Totals	60	100%		14	8	6

Estimated based on U.S. Census https://www.census.gov/quickfacts/fact/table/losangelescountycalifornia#

Political Party Preference

- Shall be as proportionate as possible
 - Note: The political party preferences of the CRC Commissioners are not required to be exactly the same as the proportion of political party preferences among the registered voters of Los Angeles County.

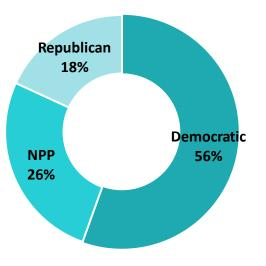
Note: Cannot apply formulas or specific ratios

Voter Registration	Applicant Numbers	% of Reg	County gistrar- corder % LA County	Randomly Selected CRC	Possible CRC Mix
Democratic	34	56.7% <mark>56</mark> 9	% 8	4	4
No Party Preference (NPP)	15	25.0% 269	% 4	3	1
Republican	10	16.7% 189	% 2	1	1
Green	1	1.7%			
Totals	60	100% <mark>10</mark> 0	0% 14	8	6

Note: There were no applicants from the American Independent, Libertarian, or Peace & Freedom Parties.

- 73% of LA County over age 18 = 7,328,548
- 79% of eligible population are registered voters

Los Angeles County Population Based on Voter Registration Total = 5,813,167



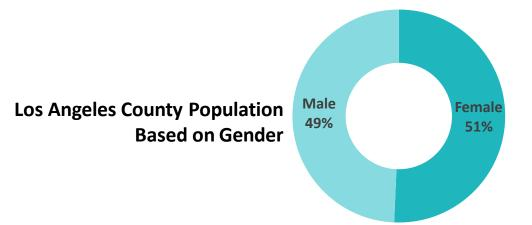
Additional Sources:

Registrar-Recorder Voter Registration Information: https://lavote.net/home/voting-elections/voterregistration/statement-of-registration/statement-of-registration Registrar-Recorder Voter Registration specific report, October 19, 2020:

https://lavote.net/docs/rrcc/election-info/LA_ROR_County_Summary_10192020.pdf

Note: Cannot apply formulas or specific ratios

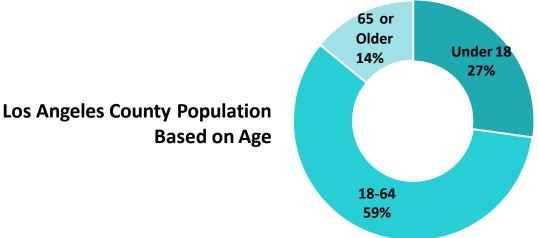
Gender	Applicant	% of		If Reflecting	Randomly	Possible
Gender	Numbers	Applicants	U.S. Census %	LA County	Selected CRC	CRC Mix
Female	30	50%	51%	7	2	5
Male	30	50%	5 49%	7	6	1
Nonbinary	C	0%)	-	-	-
Totals	60	100%	5 100%	14	8	6



Estimated based on U.S. Census https://www.census.gov/quickfacts/fact/table/losangelescountycalifornia#

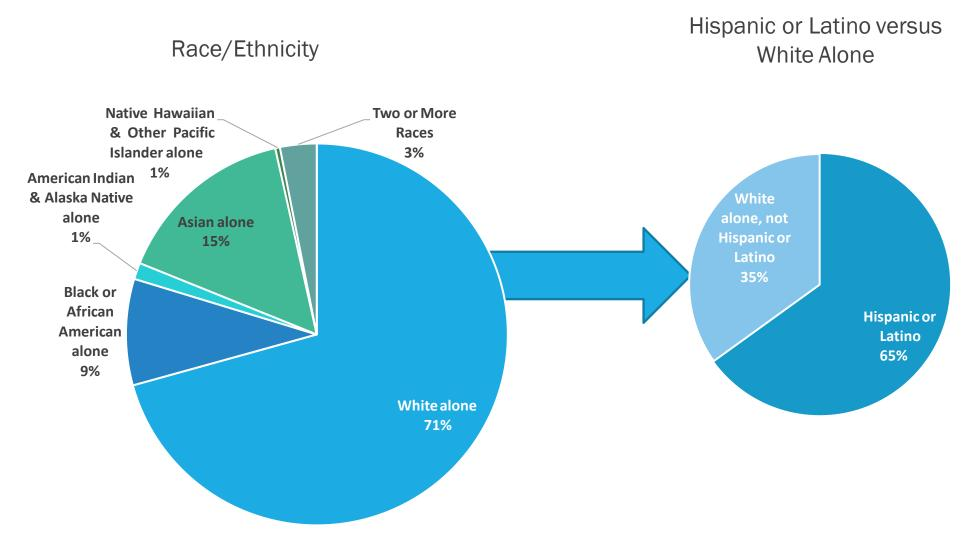
Note: Cannot apply formulas or specific ratios

Age	Applicant Numbers	% of Applicants	U.S. Census %	If Reflecting LA County	Randomly Selected CRC	Possible CRC Mix	
Under 30	2	3.3%	0		0		
30 - 39	5	8.3%				_	
40 - 49	10	16.7%	6 59% (age 18-64)	59% 12 (ago 18 (4)	0	6	
50 - 59	19	31.7%	(age 10-04)	(age 18-64)	2		
60 - 69	16	26.7%	6		2		
70 - 79	8	13.3%	6 14%	2	2	0	
80 and Over	0	0.0%	(age 65 or older)	(age 65 or older)		-	
Totals	60	100%	6 100%	14	8	6	



Estimated based on U.S. Census https://www.census.gov/quickfacts/fact/table/losangelescountycalifornia#

Los Angeles County Demographics: Race/Ethnicity



U.S. Census https://www.census.gov/quickfacts/fact/table/losangelescountycalifornia#

Note: Cannot apply formulas or specific ratios

Race	% of LA County*	If Reflecting LA County	Randomly Selected CRC	Possible CRC Mix	Race	% of LA County*	If Reflecting LA County	8 CRC	6 CRC
Latino	70.7%	10	3	- 4	Hispanic or Latino	65.1%	6-7	3	3-4
White	/0.//0	10	3	т 	White Alone	34.9%	3-4	3	0-1
Asian	15.4%	2	1	1	Totals	100.0%	10	6	4
Black	9.0%	1	1	1					
Other**	4.9%	1	0	- 1					
Totals	100.0%	14	8	6					

* According to the U.S. Census, 70.7% of Los Angeles County population is White. Of this 70.7%, 65.1% are Hispanic or Latino and 34.9% are White alone, not Hispanic or Latino.

** = Two more races, American Indian & Alaska Native, and Native Hawaiian & Other Pacific Islander

Estimated based on U.S. Census https://www.census.gov/quickfacts/fact/table/losangelescountycalifornia#

CRC Application Review Options

May opt to do a combination of approaches

Suggestions for Reviewing the 52 Applications

Review Process Before 2nd CRC Meeting

- Every application is reviewed by at least 2 CRC Commissioners.
 - Equates to approximately 13 applications per CRC Commissioner
 - Can assign clusters of 13 applications for each CRC Commissioner to review before the next meeting
- CRC Commissioners may opt to review more or all of the applications.
- Can provide an online link for CRC
 Commissioners to enter their application assessments, discussed next

2nd and 3rd December Meetings

At the next meeting on December 21, 2020, 10:00 am:

- Receive public comment
- Discuss assessments
- Shorten the list
- Select final 6 CRC Commissioners or determine need for another CRC meeting prior to December 31, 2020
- If a 3rd CRC meeting:
 - Form 2 ad hoc groups of 4 to interview candidates
 - Make final section of the 6 remaining CRC Commissioners before December 31

Options for CRC Application Assessments

Options	Features
1. Ranking	 Each CRC Commissioner ranks candidates from high to low Compile rankings prior to next meeting
2. Criterion-Based Evaluation	 Use criteria outlined in law Rating Scale: 1 (Low) to 5 (Exceptional) Example on next slide
3. Segmentation Approach to Reflect LA County's Diversity	 Consider CRC membership diversity (e.g., gender, ethnicity/race, analytical skills, experience) Divide CRC Commissioners into 2-3 ad hoc groups Have CRC ad hoc groups focus on subpools of applicants, based on diversity
4. Interviews	 Divide the CRC Commissioners into 2 ad hoc groups of 4 to interview top-ranked candidates prior to the CRC meeting when the final selection decisions will be made
5. Combination of Options	 To be discussed
6. Other Option(s)	 To be discussed

Option 2: Criteria-Based Evaluation (Sample)

Rating Scale: 1 (Low) to 5 (Exceptional)

	Analytical skills relevant to the redistricting process and voting rights	An ability to comprehend and apply the applicable State and Federal legal requirements	Ability to be impartial	An appreciation for the diverse demographics and geography of Los Angeles County	Total Scores
Applicant A					
Applicant B					
Applicant C					
Applicant D					
Etc.					

Experience Considerations

By State Law

- Analytical skills relevant to the redistricting process and voting rights
- An ability to comprehend and apply the applicable State and Federal legal requirements
- Ability to be impartial
- An appreciation for the diverse demographics and geography of Los Angeles County

Other Experience Considerations

- Working collaboratively
- Public and community engagement
- GIS mapping
- Other

Pros and Cons of CRC Application Assessment Options

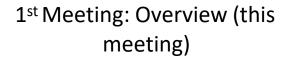
Options	Pros	Cons
1. Ranking		
2. Criterion-Based Evaluation		
3. Segmentation Approach for Diversity		
4. Interviews		
5. Combination of Options		
6. Other Option(s)		

CRC Schedule

December CRC Meetings – Aggressive Timeline







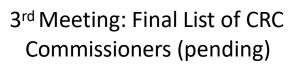
- Overview of CRC applications
- Agreement on evaluation approach
- Homework: Review applications before the next CRC meeting

2nd Meeting: Discussions and Evaluation of 52 Applicants

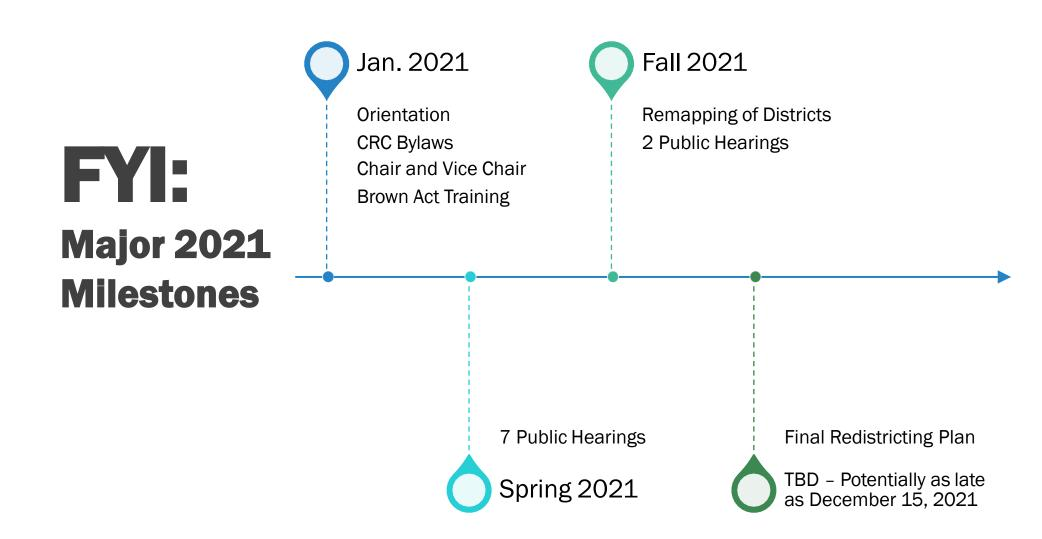
- Hear public comments
- Discuss CRC analysis
- Discuss best candidates
- Select final 6 CRC Commissioners or decide a 3rd meeting is needed

Best Date:

December 21, 10:00 am



- Hear public comments
- Discuss best candidates
- Select final 6 CRC Commissioners



Agenda Item 4

Matters Not Post:

Commissioners, do we have any "Matters Not Posted" to be placed on a future agenda?

Agenda Item 5

Public Comment: Opportunity for members of the public to address the CRC

Each Person Gets 1 Minute If you want to speak: Enter name into Chat, followed by individuals on the phone

Receipt of one Letter Regarding "Selection of Remaining Commissioners," December 15, 2020 Provided by Julia A. Gomez, ACLU of Southern California, including representation from League of Women Voters of Los Angeles County Asian Americans Advancing Justice/Los Angeles Black Census and Redistricting Hub California Common Cause Valley Industry & Commerce Association Community Coalition Advancement Project California

Adjournment

Next Meeting: December 21, 2020 10:00 am

Appendix A: CRC Applicants

Listed Alphabetically

Applications available at: <u>https://lavote.net/2020-citizens-redistricting-commission</u>

Los Angeles County Citizen Redistricting Committee (CRC) Profile of Final 60 Candidates, Sorted by CRC Lottery and Outstanding Applicants

Name	Gender	Age (yrs)	SD#	Political Party Affiliation	Race / Ethnicity (group)	CRC Member Selected
CRC Members Selected by Audito	or-Con	trolle	r Lott	ery		
Brian Stecher	М	73	3	D	White	Х
Daniel Mayeda	М	62	2	D	Japanese	Х
David Holtzman	М	60	5	NPP	White	Х
Hailes Soto	М	39	4	NPP	Mexican/Mexican American	Х
Jean Franklin	F	72	2	D	Black	Х
John Vento	М	51	5	NPP	White	Х
Nelson Obregon	М	59	1	R	Cuban	Х
Priscilla Segura	F	31	1	D	Mexican/Mexican American	Х
Outstanding CRC Applicants						
Adela Barajas	F	54	1	D	White, Mexican/Mexican American	
Alan Ehrlich	М	57	5	NPP	White	
Apolonio Morales	М	42	4	D	Mexican/Mexican American	
Arturo Adame	М	72	4	NPP	Mexican/Mexican American	
Avo Babian	М	41	-	D	Armenian	
Carmen Gonzalez	F	57	5	D	Mexican/Mexican American, White, Other Latinx	
Carolyn Williams	F	67	2	D	Black/African American	
Charles Lindenblatt	М	53	3	D	White	
Charlotte Williams	F	53	2	D	Black, Latinx	
Christine Walker	F	36	2	NPP	Black/African American	
Christopher Castaneda	М	46	1	NPP	Mexican/Mexican American	
Constance Boukidis	F	62	-	D	White	
Dan Woods	М	67	3	R	White	
David Coher	М	43	5	R	Hispanic/Latinx	
Doreena Wong	F	68	3	D	Chinese	

Los Angeles County Citizen Redistricting Committee (CRC) Profile of Final 60 Candidates, Sorted by CRC Lottery and Outstanding Applicants

Name	Gender	Age (yrs)	SD#	Political Party Affiliation	Race / Ethnicity (group)	CRC Member Selected
Elizabeth Johnson	F	77		D	Black/African American	
Gloria Medel	F	50		D	Mexican/Mexican American	
James Toma	М	49	1	D	Japanese	
Jia Lin Sayers	F	41		R	Chinese, Other Hispanic/Latinx	
John Merguerian	М	46	5	R	White	
Jose Avila	М	33	-	NPP	Mexican/Mexican American	
Jose Luis Benavides	М	59	5	NPP	Mexican/Mexican American	
Joseph Roth	М	53	3	D	White	
Lawrence Harris	М	64	2	NPP	White	
Linda Timmons	F	70	4	D	Black	
Louise Chao	F	66	4	D	Chinese	
Luis Claro	М	29	3	D	Mexican/Mexican American	
Manuel Gonez	М	55	1	D	Mexican/Mexican American	
Margaret Milligan	F	65	3	D	White	
Maria Williams-Slaughter	F	52	4	NPP	Black	
Marisa DiDomenico	F	51	5	G	White	
Mark Mendoza	М	68	5	R	Mexican/Mexican American	
Mary Kenney	F	70	4	R	White/Lithuanian American	
Molly Greene	F	35	1	D	White	
Mona Field	F	67	1	D	White	
Nancy Diaz	F	41	1	NPP	Latinx	
Nyanza Shaw	F	50	2	D	Black/African American	
Patricia Don	F	66	2	NPP	Black	
Priya Sridharan	F	45	5	D	Asian Indian	
Ricardo Mireles	М	55	1	D	Mexican/Mexican American	

Los Angeles County Citizen Redistricting Committee (CRC) Profile of Final 60 Candidates, Sorted by CRC Lottery and Outstanding Applicants

Name	Gender	Age (yrs)	SD#	Political Party Affiliation	Race / Ethnicity (group)	CRC Member Selected
Rosalinda Lugo	F	60	1	D	Mexican/Mexican American	
Saira Soto	F	40	1	NPP	Mexican/Mexican American	
Sara Eastwood	F	27	1	D	White	
Stevan Colin	М	63	4	D	Mexican/Mexican American	
Teresa Wheatley-Humphrey	F	53	2	D	Black/African American	
Theresa Fuentes	F	51	5	D	Mexican/Mexican American	
Thomas Baxter	М	65	5	NPP	White	
Tim Forest	М	60	3	R	White	
Todd Hays	М	58	4	R	White	
Verda Bradley	F	79	2	D	Black/African American	
Victor Manalo	М	57	4	D	Filipino	
Vinod Kashyap	М	78	4	R	Asian Indian	

Appendix B: CRC Applicant Demographics

Various Sorts to Assist with CRC Commissioner Reviews (Color Coded)

Note: All sorts contain the same information available at: https://lavote.net/2020-citizensredistricting-commission

Profile of Final 60 Candidates, Sorted by Supervisorial District x Race/Ethnicity x Party

Name	Sex	Age	SD#	Party	Race / Ethnicity (group)	CRC
Nelson Obregon	М	59	1	R	Cuban	Х
James Toma	М	49	1	D	Japanese	
Nancy Diaz	F	41	1	NPP	Latinx	
Priscilla Segura	F	31	1	D	Mexican/Mexican American	Х
Rosalinda Lugo	F	60	1	D	Mexican/Mexican American	
Manuel Gonez	М	55	1	D	Mexican/Mexican American	
Ricardo Mireles	М	55	1	D	Mexican/Mexican American	
Saira Soto	F	40	1	NPP	Mexican/Mexican American	
Christopher Castaneda	М	46	1	NPP	Mexican/Mexican American	
Mona Field	F	67	1	D	White	
Molly Greene	F	35	1	D	White	
Sara Eastwood	F	27	1	D	White	
Adela Barajas	F	54	1	D	White, Mexican/Mexican American	
Jean Franklin	F	72	2	D	Black	Х
Patricia Don	F	66	2	NPP	Black	
Charlotte Williams	F	53	2	D	Black, Latinx	
Verda Bradley	F	79	2	D	Black/African American	
Carolyn Williams	F	67	2	D	Black/African American	
Elizabeth Johnson	F	77	2	D	Black/African American	
Nyanza Shaw	F	50	2	D	Black/African American	
Teresa Wheatley-Humphrey	F	53	2	D	Black/African American	
Christine Walker	F	36	2	NPP	Black/African American	
Daniel Mayeda	М	62	2	D	Japanese	Х
Lawrence Harris	Μ	64	2	NPP	White	

Profile of Final 60 Candidates, Sorted by Supervisorial District x Race/Ethnicity x Party

Name	Sex	Age	SD#	Party	Race / Ethnicity (group)	CRC
Avo Babian	М	41	3	D	Armenian	
Doreena Wong	F	68	3	D	Chinese	
Luis Claro	М	29	3	D	Mexican/Mexican American	
Jose Avila	М	33	3	NPP	Mexican/Mexican American	
Margaret Milligan	F	65	3	D	White	
Constance Boukidis	F	62	3	D	White	
Brian Stecher	М	73	3	D	White	Х
Charles Lindenblatt	М	53	3	D	White	
Joseph Roth	М	53	3	D	White	
Dan Woods	М	67	3	R	White	
Tim Forest	М	60	3	R	White	
Vinod Kashyap	М	78	4	R	Asian Indian	
Linda Timmons	F	70	4	D	Black	
Maria Williams-Slaughter	F	52	4	NPP	Black	
Louise Chao	F	66	4	D	Chinese	
Jia Lin Sayers	F	41	4	R	Chinese, Other Hispanic/Latinx	
Victor Manalo	М	57	4	D	Filipino	
Apolonio Morales	М	42	4	D	Mexican/Mexican American	
Stevan Colin	М	63	4	D	Mexican/Mexican American	
Hailes Soto	М	39	4	NPP	Mexican/Mexican American	Х
Arturo Adame	М	72	4	NPP	Mexican/Mexican American	
Todd Hays	М	58	4	R	White	
Mary Kenney	F	70	4	R	White/Lithuanian American	

Profile of Final 60 Candidates, Sorted by Supervisorial District x Race/Ethnicity x Party

Name	Sex	Age	SD#	Party	Race / Ethnicity (group)	CRC
Priya Sridharan	F	45	5	D	Asian Indian	
David Coher	М	43	5	R	Hispanic/Latinx	
Gloria Medel	F	50	5	D	Mexican/Mexican American	
Theresa Fuentes	F	51	5	D	Mexican/Mexican American	
Jose Luis Benavides	М	59	5	NPP	Mexican/Mexican American	
Mark Mendoza	М	68	5	R	Mexican/Mexican American	
Carmen Gonzalez	F	57	5	D	Mexican/Mexican American, White, Other Latinx	
Marisa DiDomenico	F	51	5	G	White	
David Holtzman	М	60	5	NPP	White	Х
John Vento	М	51	5	NPP	White	Х
Thomas Baxter	M	65	5	NPP	White	
Alan Ehrlich	M	57	5	NPP	White	
John Merguerian	М	46	5	R	White	

Los Angeles County Citizen Redistricting Committee (CRC) Profile of Final 60 Candidates, Sorted by Supervisorial District x Gender x Political Party

Name	Sex	Age	SD#	Party	Race / Ethnicity (group)	CRC
Priscilla Segura	F	31	1	D	Mexican/Mexican American	Х
Rosalinda Lugo	F	60	1	D	Mexican/Mexican American	
Mona Field	F	67	1	D	White	
Molly Greene	F	35	1	D	White	
Sara Eastwood	F	27	1	D	White	
Adela Barajas	F	54	1	D	White, Mexican/Mexican American	
Nancy Diaz	F	41	1	NPP	Latinx	
Saira Soto	F	40	1	NPP	Mexican/Mexican American	
Manuel Gonez	М	55	1	D	Mexican/Mexican American	
James Toma	М	49	1	D	Japanese	
Ricardo Mireles	М	55	1	D	Mexican/Mexican American	
Christopher Castaneda	М	46	1	NPP	Mexican/Mexican American	
Nelson Obregon	М	59	1	R	Cuban	Х
Jean Franklin	F	72	2	D	Black	Х
Verda Bradley	F	79	2	D	Black/African American	
Charlotte Williams	F	53	2	D	Black, Latinx	
Carolyn Williams	F	67	2	D	Black/African American	
Elizabeth Johnson	F	77	2	D	Black/African American	
Nyanza Shaw	F	50	2	D	Black/African American	
Patricia Don	F	66	2	NPP	Black	
Christine Walker	F	36	2	NPP	Black/African American	
Teresa Wheatley-Humphrey	F	53	2	D	Black/African American	
Daniel Mayeda	М	62	2	D	Japanese	Х
Lawrence Harris	М	64	2	NPP	White	

Los Angeles County Citizen Redistricting Committee (CRC) Profile of Final 60 Candidates, Sorted by Supervisorial District x Gender x Political Party

Name	Sex	Age	SD#	Party	Race / Ethnicity (group)	CRC
Margaret Milligan	F	65	3	D	White	
Doreena Wong	F	68	3	D	Chinese	
Constance Boukidis	F	62	3	D	White	
Brian Stecher	М	73	3	D	White	Х
Charles Lindenblatt	М	53	3	D	White	
Joseph Roth	М	53	3	D	White	
Luis Claro	М	29	3	D	Mexican/Mexican American	
Avo Babian	М	41	3	D	Armenian	
Jose Avila	М	33	3	NPP	Mexican/Mexican American	
Dan Woods	М	67	3	R	White	
Tim Forest	М	60	3	R	White	
Louise Chao	F	66	4	D	Chinese	
Linda Timmons	F	70	4	D	Black	
Maria Williams-Slaughter	F	52	4	NPP	Black	
Mary Kenney	F	70	4	R	White/Lithuanian American	
Jia Lin Sayers	F	41	4	R	Chinese, Other Hispanic/Latinx	
Apolonio Morales	М	42	4	D	Mexican/Mexican American	
Victor Manalo	М	57	4	D	Filipino	
Stevan Colin	М	63	4	D	Mexican/Mexican American	
Hailes Soto	М	39	4	NPP	Mexican/Mexican American	Х
Arturo Adame	М	72	4	NPP	Mexican/Mexican American	
Todd Hays	М	58	4	R	White	
Vinod Kashyap	М	78	4	R	Asian Indian	

Los Angeles County Citizen Redistricting Committee (CRC) Profile of Final 60 Candidates, Sorted by Supervisorial District x Gender x Political Party

Name	Sex	Age	SD#	Party	Race / Ethnicity (group)	CRC
Carmen Gonzalez	F	57	5	D	Mexican/Mexican American, White, Other Latinx	
Gloria Medel	F	50	5	D	Mexican/Mexican American	
Priya Sridharan	F	45	5	D	Asian Indian	
Marisa DiDomenico	F	51	5	G	White	
Theresa Fuentes	F	51	5	D	Mexican/Mexican American	
David Holtzman	М	60	5	NPP	White	Х
John Vento	М	51	5	NPP	White	Х
Thomas Baxter	М	65	5	NPP	White	
Jose Luis Benavides	М	59	5	NPP	Mexican/Mexican American	
Alan Ehrlich	М	57	5	NPP	White	
John Merguerian	М	46	5	R	White	
David Coher	М	43	5	R	Hispanic/Latinx	
Mark Mendoza	М	68	5	R	Mexican/Mexican American	

Profile of Final 60 Candidates, Sorted by Supervisor District x Age

Name	Sex	Age	SD#	Party	Race / Ethnicity (group)	CRC
Sara Eastwood	F	27	1	D	White	
Priscilla Segura	F	31	1	D	Mexican/Mexican American	Х
Molly Greene	F	35	1	D	White	
Saira Soto	F	40	1	NPP	Mexican/Mexican American	
Nancy Diaz	F	41	1	NPP	Latinx	
Christopher Castaneda	М	46	1	NPP	Mexican/Mexican American	
James Toma	М	49	1	D	Japanese	
Adela Barajas	F	54	1	D	White, Mexican/Mexican American	
Manuel Gonez	М	55	1	D	Mexican/Mexican American	
Ricardo Mireles	М	55	1	D	Mexican/Mexican American	
Nelson Obregon	M	59	1	R	Cuban	Х
Rosalinda Lugo	F	60	1	D	Mexican/Mexican American	
Mona Field	F	67	1	D	White	
Christine Walker	F	36	2	NPP	Black/African American	
Nyanza Shaw	F	50	2	D	Black/African American	
Charlotte Williams	F	53	2	D	Black, Latinx	
Teresa Wheatley-Humphrey	F	53	2	D	Black/African American	
Daniel Mayeda	M	62	2	D	Japanese	Х
Lawrence Harris	М	64	2	NPP	White	
Patricia Don	F	66	2	NPP	Black	
Carolyn Williams	F	67	2	D	Black/African American	
Jean Franklin	F	72	2	D	Black	Х
Elizabeth Johnson	F	77	2	D	Black/African American	
Verda Bradley	F	79	2	D	Black/African American	

Profile of Final 60 Candidates, Sorted by Supervisor District x Age

Name	Sex	Age	SD#	Party	Race / Ethnicity (group)	CRC
Luis Claro	М	29	3	D	Mexican/Mexican American	
Jose Avila	М	33	3	NPP	Mexican/Mexican American	
Avo Babian	М	41	3	D	Armenian	
Charles Lindenblatt	М	53	3	D	White	
Joseph Roth	М	53	3	D	White	
Tim Forest	М	60	3	R	White	
Constance Boukidis	F	62	3	D	White	
Margaret Milligan	F	65	3	D	White	
Dan Woods	М	67	3	R	White	
Doreena Wong	F	68	3	D	Chinese	
Brian Stecher	М	73	3	D	White	Х
Hailes Soto	М	39	4	NPP	Mexican/Mexican American	Х
Jia Lin Sayers	F	41	4	R	Chinese, Other Hispanic/Latinx	
Apolonio Morales	М	42	4	D	Mexican/Mexican American	
Maria Williams-Slaughter	F	52	4	NPP	Black	
Victor Manalo	М	57	4	D	Filipino	
Todd Hays	М	58	4	R	White	
Stevan Colin	М	63	4	D	Mexican/Mexican American	
Louise Chao	F	66	4	D	Chinese	
Linda Timmons	F	70	4	D	Black	
Mary Kenney	F	70	4	R	White/Lithuanian American	
Arturo Adame	М	72	4	NPP	Mexican/Mexican American	
Vinod Kashyap	М	78	4	R	Asian Indian	

Profile of Final 60 Candidates, Sorted by Supervisor District x Age

Name	Sex	Age	SD#	Party	Race / Ethnicity (group)	CRC
David Coher	М	43	5	R	Hispanic/Latinx	
Priya Sridharan	F	45	5	D	Asian Indian	
John Merguerian	М	46	5	R	White	
Gloria Medel	F	50	5	D	Mexican/Mexican American	
Marisa DiDomenico	F	51	5	G	White	
Theresa Fuentes	F	51	5	D	Mexican/Mexican American	
John Vento	М	51	5	NPP	White	Х
Carmen Gonzalez	F	57	5	D	Mexican/Mexican American, White, Other Latinx	
Alan Ehrlich	М	57	5	NPP	White	
Jose Luis Benavides	М	59	5	NPP	Mexican/Mexican American	
David Holtzman	M	60	5	NPP	White	Х
Thomas Baxter	М	65	5	NPP	White	
Mark Mendoza	М	68	5	R	Mexican/Mexican American	

Los Angeles County Citizen Redistricting Committee (CRC) Profile of Final 60 Candidates, Sorted by Race/Ethnicity x Gender

Name	Sex	Age	SD#	Party	Race / Ethnicity (group)	CRC
Avo Babian	М	41	3	D	Armenian	
Priya Sridharan	F	45	5	D	Asian Indian	
Vinod Kashyap	М	78	4	R	Asian Indian	
Jean Franklin	F	72	2	D	Black	Х
Patricia Don	F	66	2	NPP	Black	
Linda Timmons	F	70	4	D	Black	
Maria Williams-Slaughter	F	52	4	NPP	Black	
Charlotte Williams	F	53	2	D	Black, Latinx	
Verda Bradley	F	79	2	D	Black/African American	
Carolyn Williams	F	67	2	D	Black/African American	
Elizabeth Johnson	F	77	2	D	Black/African American	
Nyanza Shaw	F	50	2	D	Black/African American	
Christine Walker	F	36	2	NPP	Black/African American	
Teresa Wheatley-Humphrey	F	53	2	D	Black/African American	
Doreena Wong	F	68	3	D	Chinese	
Louise Chao	F	66	4	D	Chinese	
Jia Lin Sayers	F	41	4	R	Chinese, Other Hispanic/Latinx	
Nelson Obregon	М	59	1	R	Cuban	Х
Victor Manalo	М	57	4	D	Filipino	
David Coher	M	43	5	R	Hispanic/Latinx	
James Toma	М	49	1	D	Japanese	
Daniel Mayeda	М	62	2	D	Japanese	Х
Nancy Diaz	F	41	1	NPP	Latinx	
Priscilla Segura	F	31	1	D	Mexican/Mexican American	Х
Rosalinda Lugo	F	60	1	D	Mexican/Mexican American	
Saira Soto	F	40	1	NPP	Mexican/Mexican American	
Gloria Medel	F	50	5	D	Mexican/Mexican American	
Theresa Fuentes	F	51	5	D	Mexican/Mexican American	
Manuel Gonez	М	55	1	D	Mexican/Mexican American	
Ricardo Mireles	М	55	1	D	Mexican/Mexican American	

Los Angeles County Citizen Redistricting Committee (CRC) Profile of Final 60 Candidates, Sorted by Race/Ethnicity x Gender

Name	Sex	Age	SD#	Party	Race / Ethnicity (group)	CRC
Christopher Castaneda	М	46	1	NPP	Mexican/Mexican American	
Luis Claro	М	29	3	D	Mexican/Mexican American	
Jose Avila	М	33	3	NPP	Mexican/Mexican American	
Apolonio Morales	М	42	4	D	Mexican/Mexican American	
Stevan Colin	М	63	4	D	Mexican/Mexican American	
Hailes Soto	М	39	4	NPP	Mexican/Mexican American	Х
Arturo Adame	М	72	4	NPP	Mexican/Mexican American	
Jose Luis Benavides	М	59	5	NPP	Mexican/Mexican American	
Mark Mendoza	М	68	5	R	Mexican/Mexican American	
Carmen Gonzalez	F	57	5	D	Mexican/Mexican American, White, Other Latinx	
Mona Field	F	67	1	D	White	
Molly Greene	F	35	1	D	White	
Sara Eastwood	F	27	1	D	White	
Margaret Milligan	F	65	3	D	White	
Constance Boukidis	F	62	3	D	White	
Marisa DiDomenico	F	51	5	G	White	
Lawrence Harris	М	64	2	NPP	White	
Brian Stecher	М	73	3	D	White	Х
Charles Lindenblatt	М	53	3	D	White	
Joseph Roth	М	53	3	D	White	
Dan Woods	М	67	3	R	White	
Tim Forest	М	60	3	R	White	
Todd Hays	М	58	4	R	White	
David Holtzman	М	60	5	NPP	White	Х
John Vento	М	51	5	NPP	White	Х
Thomas Baxter	М	65	5	NPP	White	
Alan Ehrlich	М	57	5	NPP	White	
John Merguerian	М	46	5	R	White	
Adela Barajas	F	54	1	D	White, Mexican/Mexican American	
Mary Kenney	F	70	4	R	White/Lithuanian American	